



PRODUCT DESCRIPTION

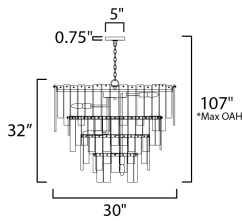
Gracefully flowing molten glass panels with a uniquely organic aesthetic encircle rings of rich Darkened Bronze metal or hand-applied Gold Leaf. This refined interpretation of tiered glass pendants exudes warmth and elegance, effortlessly blending a moody ambiance with timeless contemporary charm.

MEASUREMENTS

DIMENSION : 30" L x 30" W x 32" H
 MAX OAH : 107" OAH
 CANOPY : 5" W x 1" H x 5" L
 HANGING WEIGHT : 74.5 lb



LAMPING

INPUT VOLTAGE : 120V
 BULB : 12 x 60W Incandescent E12 Candelabra , 720W Total
 BULB INCLUDED : (Not Included)
 DIMMABLE : Y



*max overall height

FINISHES OPTION

-  Dark Bronze (DBZ)
-  Gold Leaf (GL)

GLASS

Artisan AG

MATERIAL

Steel + Glass

RATINGS

cETLus
 Dry Location



ADDITIONAL

OPERATING TEMPERATURE:
 -20°C (-4°F), 40°C (104°F)

Always consult a qualified electrician before installing any lighting product.



WESTERN DISTRIBUTION CENTER (HEADQUARTER)
 253 NORTH VINELAND AVE | CITY OF INDUSTRY, CA 91746

EASTERN DISTRIBUTION CENTER
 101 GARDNER PARK | PEACHTREE CITY, GA 30269

P. 626.956.4200 | F. 626.956.4225 | maximlighting.com