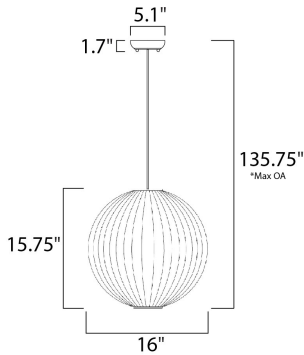




**PRODUCT DESCRIPTION**

Simple clear glass cylinders are secured by decorative thumb screws in this transitional collection of sconces and pendants both neutral in design and suitable for damp applications. Choose from Satin Nickel or a two-tone Black and Satin Brass finish to pair with popular interior finishes in hardware, plumbing and decor.



\*max overall height



**MEASUREMENTS**

DIMENSION : 39" W x 8.25" H x 5.5" Ext  
 BACK PLATE : 4.75" W x 4.75" H x 2.25" HCO  
 HANGING WEIGHT : 6.42 lb

**LAMPING**

INPUT VOLTAGE : 120V  
 BULB : 5 x 60W Incandescent E26 Medium , 300W Total  
 BULB INCLUDED : (Not Included)  
 DIMMABLE :

**FINISHES OPTION**

-  Black / Satin Brass (BKSBR)
-  Satin Nickel (SN)

**GLASS**

Clear CL

**MATERIAL**

Steel, Glass

**RATINGS**

Damp Location



**ADDITIONAL**

INSTALL UP/DOWN: Up/Down  
 OPERATING TEMPERATURE:  
 -20°C (-4°F), 40°C (104°F)

Always consult a qualified electrician before installing any lighting product.



WESTERN DISTRIBUTION CENTER (HEADQUARTER)  
 253 NORTH VINELAND AVE | CITY OF INDUSTRY, CA 91746

EASTERN DISTRIBUTION CENTER  
 101 GARDNER PARK | PEACHTREE CITY, GA 30269

P. 626.956.4200 | F. 626.956.4225 | maximlighting.com