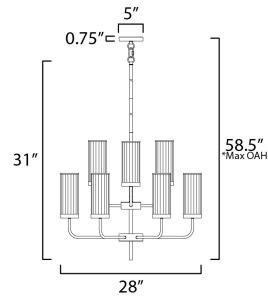




PRODUCT DESCRIPTION

Simple, yet stylish, this minimal chandelier comes in your choice of Satin Brass or Matte Black bringing contemporary appeal. Clear Ribbed glass shades are fitted with rings in a coordinating color to complete the look.



*max overall height



MEASUREMENTS

- DIMENSION : 28" W x 31" H
- MAX OAH : 58.5" OAH
- CANOPY : 5" W x 0.75" H
- HANGING WEIGHT : 14.44 lb

LAMPING

- INPUT VOLTAGE : 120V
- BULB : 9 x 60W Incandescent E26 Medium , 540W Total
- BULB INCLUDED : (Not Included)
- DIMMABLE : Y

FINISHES OPTION

-  Black (BK)
-  Satin Brass (SBR)

GLASS

Clear Ribbed CR

MATERIAL

Steel+Glass

RATINGS

ULDry Location



ADDITIONAL

SLOPE: 90
 OPERATING TEMPERATURE:
 -20°C (-4°F), 40°C (104°F)

Always consult a qualified electrician before installing any lighting product.



WESTERN DISTRIBUTION CENTER (HEADQUARTER)
 253 NORTH VINELAND AVE | CITY OF INDUSTRY, CA 91746

EASTERN DISTRIBUTION CENTER
 101 GARDNER PARK | PEACHTREE CITY, GA 30269

P. 626.956.4200 | F. 626.956.4225 | maximlighting.com