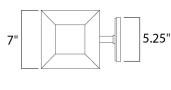
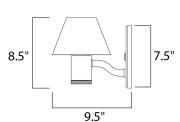


PRODUCT DESCRIPTION

This classic design features indirect light from within the shade as well as direct down light through the clear acrylic diffuser. Durable die cast aluminum construction is available in your choice of Architectural Bronze or Black.





MEASUREMENTS

DIMENSION : 7" W x 8.5" H x 9.5" Ext : 5.25" W x 7.5" H x 5" HCO **BACK PLATE**

HANGING WEIGHT : 3.02 lb

LAMPING

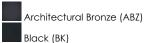
INPUT VOLTAGE : 120V LUMENS : 630 Rated

BULB : 2 x 4.5W LED PCB Integrated, 9W Total

BULB INCLUDED : (Integrated)

DIMMABLE : No : 80+ CRI COLOR_TEMP : 3000K LIGHTING_DIRECTION: Up/Down

FINISHES OPTION



GLASS

Clear CL

MATERIAL

Die Cast Aluminum

RATINGS

CETLUS Wet Location



ADDITIONAL

INSTALL UP/DOWN: Up OPERATING TEMPERATURE: -20°C (-4°F), 40°C (104°F)

Always consult a qualified electrician before installing any lighting product.



WESTERN DISTRIBUTION CENTER (HEADQUARTER) 253 NORTH VINELAND AVE I CITY OF INDUSTRY, CA 91746