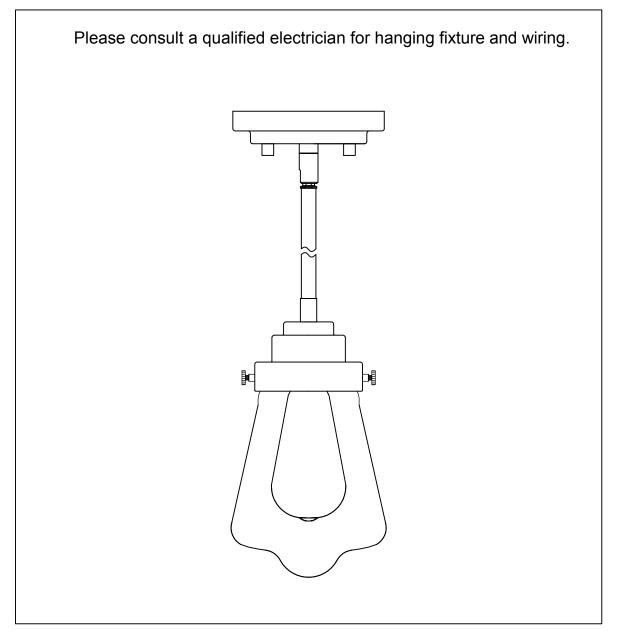
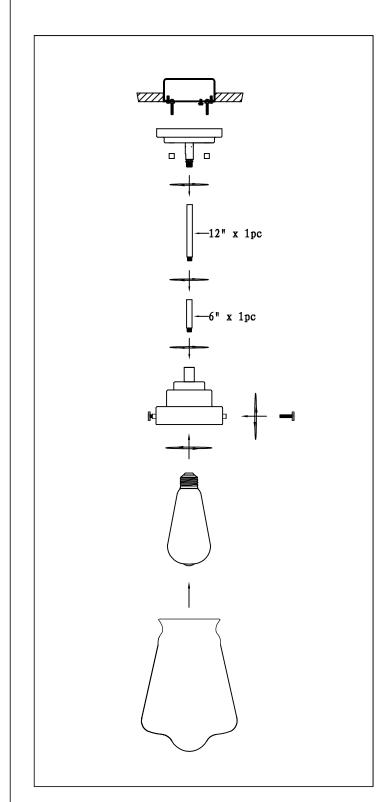


PRODUCT NAME: Cape Cod Single Pendant ITEM NUMBER: 91331CLWZ

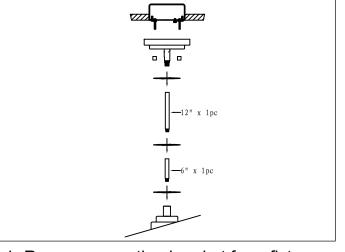


Bulb (not included): 1\*60W E26 Bulb

IMPORTANT: Turn off the power at the main fuse or circuit breaker box before starting installation



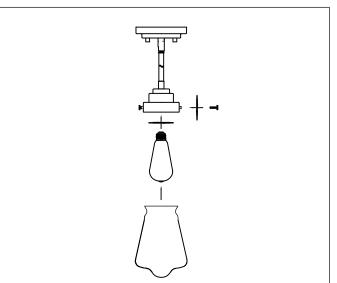
Locate all hardware & components before discarding packaging



- 1. Remove mounting bracket from fixture and install to electrical box
- 2. Run wire through stems and combine stem lengths to meet desired mounting height.



3. Wire fixtures to wires in outlet box. Copper wire is for grounding.



- 4.Install 1 max 60W E26 bulb into socket.
- 5. Use locking screws to secure glass to cup.

Cleaning & Care: Clean with soft cloth and a mild detergent. Do not use abrasive cleaner