


PRODUCT NAME: Triumph LED Outdoor Wall Lantem ITEM NUMBER: 55734

Please consult your electrician for hanging fixture and wiring.



12W LED

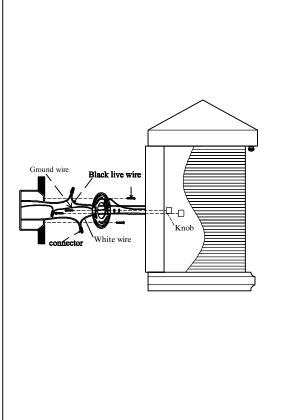
MADE IN CHINA Page 1 of (2) IMPORTANT:Turn off the power at the main fuse or circuit breaker box before staring installation

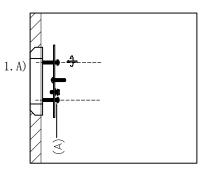




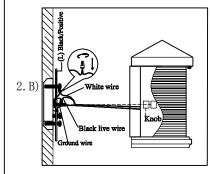
Integral lamp holder (B)

Locate all hardware & components before discarding packing





Step.1 Remove mounting bracket from fixture and install to electrical box.



Step.2 Wire fixture to wires in outlet box.

Black wire is positive, white is neutral, bare wire is ground.

Step.3 Install fixture to mounting bracket using finial knobs.

Cleaning & Care:

Clean with soft cloth and a mild detergent. Do not use abrasive cleaner.

Page 2 of (2)