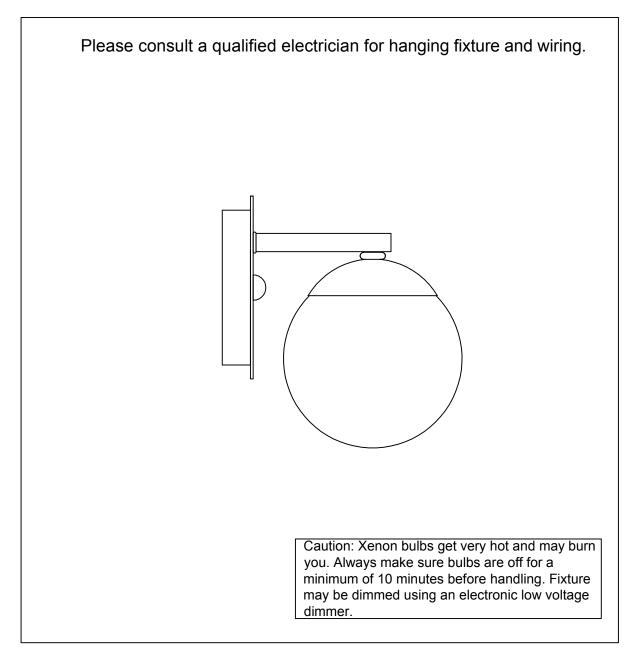
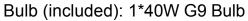
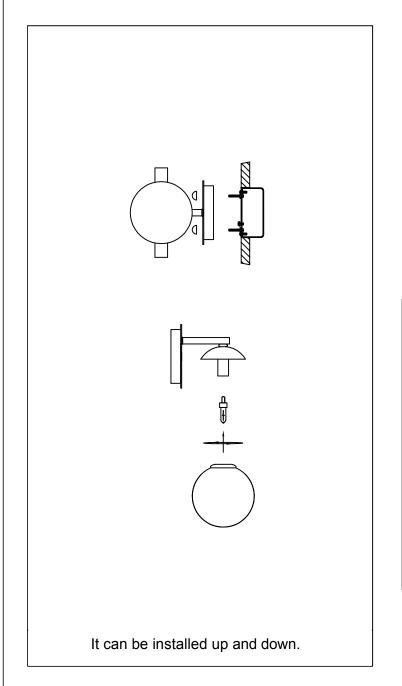


PRODUCT NAME: Motion 1 Light Wall Sconce ITEM NUMBER: 27551WTPC

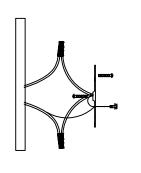




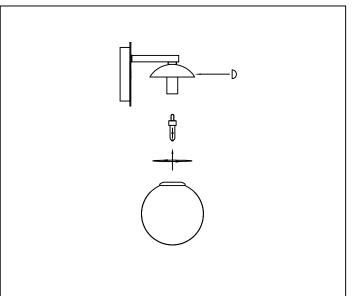
IMPORTANT: Turn off the power at the main fuse or circuit breaker box before starting installation



Locate all hardware & components before discarding packaging



1.Remove mounting bracket from fixture and install to electrical box. Then wire fixture to wires in outlet box. Copper wire is for Ground.



- 2.Attach back plate to mounting bracket and tighten ball nuts so fixture meets wall.
- 3.Install 1 max 40W G9 bulb into socket.
- 4. Thread glass onto cup.