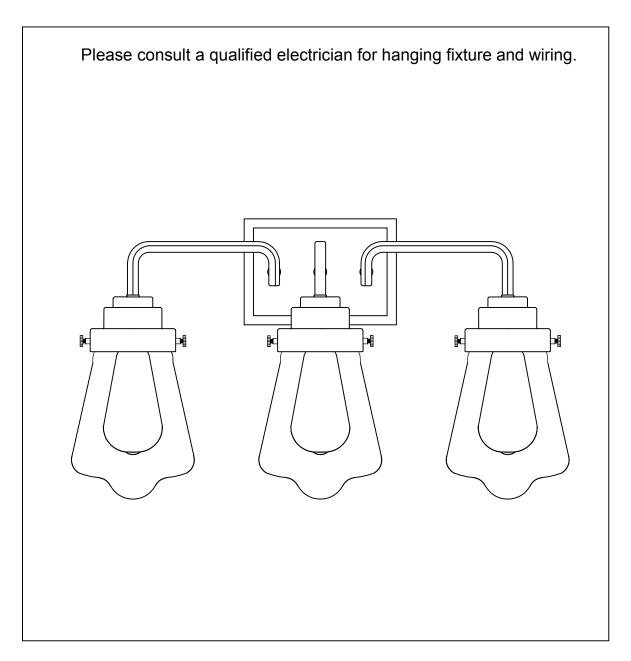


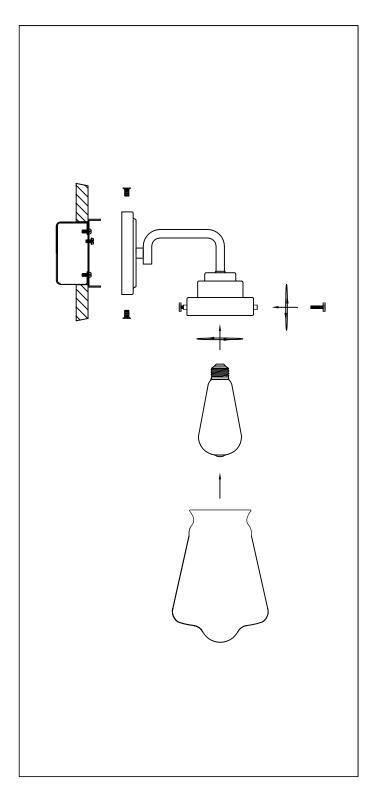
PRODUCT NAME: Cape Cod 3-Light Wall Sconce ITEM NUMBER: 11332CLWZ

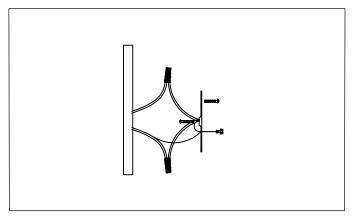


Bulb (not included): 3\*60W E26 Bulbs

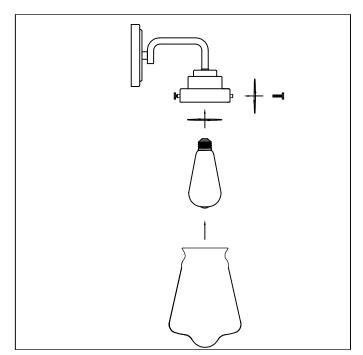
IMPORTANT: Turn off the power at the main fuse or circuit breaker box before starting installation

## Locate all hardware & components before discarding packaging





1.Remove mounting bracket from fixture and install to electrical box. Then wire fixture to wires in outlet box. Copper wire is for Ground.



- 2.Install 3 max 60W E26 bulbs into socket.
- 3. Use locking screws to secure glass to cup.